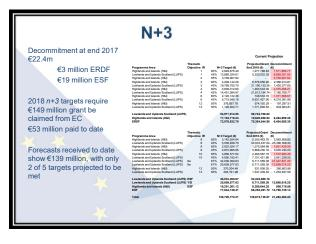




2018 Overview Phase 1 operation activity increasing across both programmes, with good opportunities to celebrate the work Structural Funds supports Systems settling into a rhythm with claims progress increasing and taking account of tighter compliance Focus on the pace for achieving Performance Framework and *n*+3

Clear areas where priorities have not been met – YEI Phase 2 applications now coming forward to aim to have programmes fully committed by March 2019 Working on the future direction and construct of areas supported by successor funding



Commitments v Spend								
	€ million							
ESF & ERDF Total	944							
2017 Decommitment	22	2%						
Current Programmes value	922	98%						
Approved SI	675	73%						
Approved Operation	450	49%						
Paid claims	49	5%						
Pending claims	11	1%						
*								

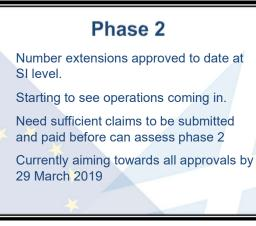


Perfor	mance ES		work		
Priority axis	Category of region	Milestone for 2018	Projected total end-2018	To date	Projected end-2018
		т			
1 - Supporting Sustainable and Quality Employment and Supporting Labour Market Mobility	Transition	10,826,354	8,503,257.39	25%	79%
1 - Supporting Sustainable and Quality Employment and Supporting Labour Market Mobility	More developed	76,004,635	73,894,254.53	30%	97%
2 - Promoting Social Inclusion, combating poverty and any discrimination	Transition	9,446,630	4,661,721.77	2%	49%
2 - Promoting Social Inclusion, combating poverty and any discrimination	More developed	37,019,375	23,358,014.87	2%	63%
3 - Investing in Education, Training and Vocational Training for Skills and Lifelong Learning	Transition	12,876,075	7,423,521.51	15%	58%
3 - Investing in Education, Training and Vocational Training for Skills and Lifelong Learning	More developed	56,146,280	13,078,655.47	21%	23%
4 - Youth Employment Initiative		138,929,100	20,445,685.15	5%	15%
				Red = Under Bold = Over 8	

Performance Framework ESF					
Priority Axis		Key Implementation Step or Output Indicator	2018 Mileston e	Latest Value	% 2018 Milestone Achieved
1	Transition	Expenditure (€m)	10.83	2.76	25%
1	Transition	Unemployed and inactive participants with multiple barriers to employment	2,092	1,042	50%
	Transition	Employed participants with multiple barriers to progressing in the labour market	30	31	103%
	More developed	Expenditure (€m)	76.00	22.59	30%
1	More developed	Unemployed and inactive participants with multiple barriers to employment	24,464	9,851	40%
1	More developed	Employed participants with multiple barriers to progressing in the labour market	1,224	653	53%
2	Transition	Expenditure (€m)	9.45	0.20	2%
2	Transition	Disadvantaged participants in workless, lone parent or low income households	846	523	62%
2	Transition	Deprived or fragile communities supported	20	32	160%
2		Expenditure (€m)	37.02	0.77	2%
2	More developed	Disadvantaged participants in workless, lone parent or low income households	3,150	178	6%
2	More developed	Deprived or fragile communities supported	29	287	990%
3	Transition	Expenditure (€m)	12.88	1.92	15%
3	Transition	Total participants (employed, unemployed, inactive) with ISCED level 2 or below q	573	191	33%
3	Transition	Total participants (employed, unemployed, inactive) with ISCED level 3 or 4 qualifi	968	205	21%
3	Transition	Total participants with ISCED level 5 and above qualifications	254	20	8%
3	More developed	Expenditure (€m)	56.15	11.83	21%
	More developed	Total participants (employed, unemployed, inactive) with ISCED level 2 or below q	3,650	1,805	49%
	More developed	Total participants (employed, unemployed, inactive) with ISCED level 3 or 4 qualifi	4,361	971	22%
	More developed	Total participants with ISCED level 5 and above qualifications	1,092	123	11%
	YEI	Expenditure (€m)	138.93	6.85	5%
	YEI	Participants aged 16-24 who are unemployed or NEET	13,430	5,518	41%
4	YEI	Participants aged 25-29 who are unemployed or NEET	3,570	1,317	37%


E	RDF			
Priority axis	Category of region	Milestone for 2018	Projected total end-2018	Projected end-2018
		т		
 Strengthening Research, technological development and innovation 	Transition	8,695,946	3,323,302.08	38%
 Strengthening Research, technological development and innovation 	More developed	55,727,591	16.805.736.38	30%
2 - Enhancing access to, and use and quality of ICT	Transition	11,593,045	10,005,730.38	0%
3 - Enhancing the Competitiveness of SMEs	Transition	13,483,306	14,575,372.68	108%
3 - Enhancing the Competitiveness of SMEs	More developed	67,020,293		96%
4 - Supporting a shift towards a low carbon economy in all sectors		10,996,776		30%
4 - Supporting a shift towards a low carbon economy in all sectors	More developed	56,106,203	69,069,240.10	123%
5 - Preserving and protecting the environment and promoting resource efficiency	Transition	3,153,308	3,672,469.00	116%
resource efficiency	More developed	23,577,497	77,679,391.88	329%
			Red = Under 65% Bold = Over 85%	
resource efficiency 5 - Preserving and protecting the environment and promoting	Transition More developed	23,577,497	77,679,391.88	

Performance Framework - ERDF					
Priority Axis	Category of Region	Key Implementation Step or Output Indicator	2018 Milestone	Latest Value	% 2018 Milestone Achieved
1	Transition	expenditure (€m)	8.70	1.53	18%
1	Transition	Enterprises receiving support to introduce new to the firm or new to the mark	60	1	2%
1	More developed	expenditure (€m)	55.73	15.53	28%
1	More developed	Enterprises receiving support to introduce new to the firm or new to the mark	195	26	13%
2	Transition	expenditure (€m)	11.59	0.00	0%
2	Transition	ICT infrastructure contract let and implementation commenced	1	0	0%
3	Transition	expenditure (€m)	13.48	1.73	13%
3	Transition	Enterprises receiving support	520	57	11%
3	More developed	expenditure (€m)	67.02	27.08	40%
3	More developed	Enterprises receiving support	1800	1694	94%
4	Transition	expenditure (€m)	11.00	0.23	2%
4	Transition	Low carbon projects receiving non-financial or financial support	23	2	9%
4	Transition	Transport hubs with contracts let or construction commenced	2	0	0%
4	More developed	expenditure (€m)	56.11	2.55	5%
4	More developed	Low carbon projects receiving non-financial or financial support	118	17	14%
4	More developed	Transport hubs with contracts let or construction commenced	4	0	0%
5	Transition	expenditure (€m)	3.15	1.48	47%
5	Transition	Organisations receiving non-financial or financial support	157	371	236%
5	More developed	expenditure (€m)	23.58	7.65	32%
5	More developed	Organisations receiving non-financial or financial support	752	1336	178%
5	More developed	Projects delivering new/improved green infrastructure which have commence	4	0	0%














- Notification of Visit
- Lead Partner Guidance

Article 125(5)(b) Management Verification On The Spot Checks


Schedule - 2018

- Phase 1 11 June to 27 July 2018
- Phase 2 13 August to 30 September 2018
- Phase 3 15 October to 15 December 2018













Procurement

- Procurement not always providing full list. Can take 3-4 weeks.
- MA procurement managers happy speak directly to procurement people
 - Evidence to show transparent audit trail
- Numbering and Naming of document.



- Published OJEU Notices
- Tender Evaluation

Procurement

- Amending contracts without proper justification.
- Evaluation inadequate trail of evidence, for
 - example, the process to agree the final scores
- Technical checks at evaluation stage

Challenge Funds

- Processes have been reviewed and updated guidance published.
- Basic principles remain the same
- Processes updated to improve communication & claim processing:
- LPs should provide a list of approved projects to the MA
- The MA will carry out checks on the challenge fund application process
- These checks need only to be done once for a challenge fund
- After these checks are complete, costs are claimed as any other eligible cos

CLAIMS - EUMIS

- Web Interface/CSV Upload Update
- CSV is sensitive but will save time
 - 🔆 and human error can provide

support to ensure set up and working

Changes to EUMIS

CLAIMS – EUMIS Data Accuracy

Outputs

- ESF only one per participant
- ERDF can have multiple outputs but an output should only count once
- Consistency across a record
- Reports
- Best Practice: report all relevant barriers, name
 - delivery organisation under 'Supported by'



General Data Protection Regulations

- GDPR Privacy Notice on website
- Data sharing agreements with each lead partner
- Data collected is to evidence meet regulatory requirements and for evaluation purposes
- Controlled access
- Will not transfer personal data to Commission
- Reporting to Commission is aggregated
- Commission auditors read only access to EUMIS

Guidance Updates

- Participant Guidance
- National Rules
- Amended Application Form

https://beta.gov.scot/publications/esif-forms-guidance-2014-2020/

On EUMIS:

- Change Request Guidance
- Supplementary Questionnaires and updated change request

EU Exit

• UK/EU Draft Withdrawal Agreement: Dec 17, Mar 18.

- Economy, Jobs and Fair Work Committee launched ESIF consultation on the current programme and the future in February.
- Over 30 written submissions received and two oral evidence sessions in May.
 - Current Programme
 - Future After EU Exit

Next Event

- Next event October
- Suggestions for group discussions
- Presentations from lead partners during day
- Please feedback ideas/comments survey will be issued.
- Annual Event: 30 years of Cohesion Policy
- Case study booklets

